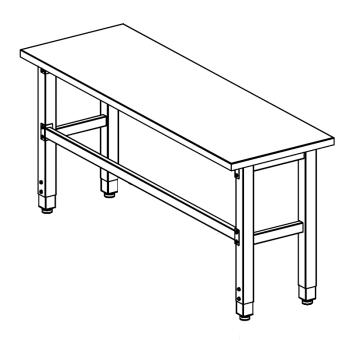


### **OWNER'S MANUAL**



TRINITY 72" x 19" / 72" x 24" Wood Top Work Table Model # TLS-7202 / TLS-7203



### Important / Important / Importante

FOR QUICK & EASY 3D ASSEMBLY INSTRUCTIONS

POUR DES DIRECTIVES D'ASSEMBLAGE 3D RAPIDES ET FACILES

PARA INSTRUCCIONES DE ENSAMBLAJE RÁPIDAS Y SENCILLAS EN 3D







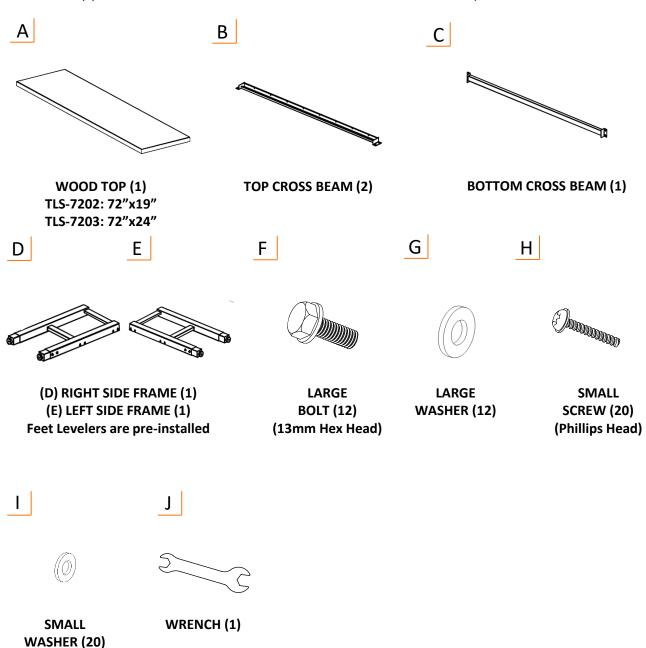


### **PARTS LIST**

Your TRINITY 72" Wood Top Work Table should include the following parts. Please inspect box contents to ensure you have received all components.

If you are missing any parts, need assistance with assembly or have questions, please contact TRINITY Customer Service: 800.985.5506 or <a href="mailto:customerservice@trinityii.com">customerservice@trinityii.com</a>. Parts can also be requested online via our "Contact Us" section at <a href="mailto:www.trinityii.com">www.trinityii.com</a>.

For assembly you will also need a screwdriver. A drill with 13mm bit and Phillips bit is recommended.

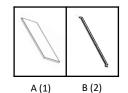


© 2020 TRINITY - 800.985.5506

### **ASSEMBLY INSTRUCTIONS**

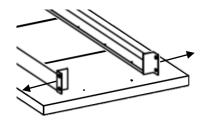
#### STEP 1

Find the WOOD TOP (A) box inside the package and place it tape-side up on a flat smooth surface on the ground. Make sure there is enough space to open and unfold the box.



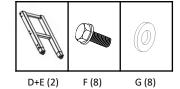
Open the WOOD TOP (A) box carefully keeping the WOOD TOP (A) laying face down inside. Unfold the box to use as a work surface.

Place both TOP CROSS BEAMS (B) on WOOD TOP (A). Make sure holes on the "L" brackets at the end of the beams are on the outside.



#### STEP 2

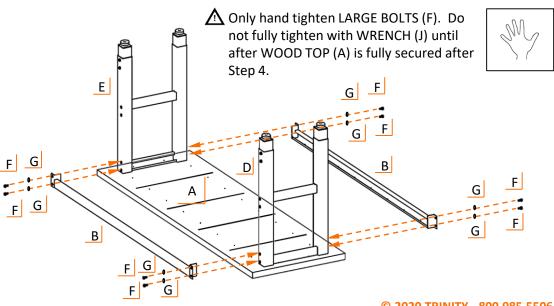
Take RIGHT (D) and LEFT (E) SIDE FRAMES and orient parts as shown.



For proper installation, please make sure that the holes for the CROSS BEAMS (B+C) in the RIGHT (D) and LEFT (E) SIDE FRAMES are on the inside.

Hand tighten (2) LARGE BOLTS (F) through (2) LARGE WASHERS (G) and TOP CROSS BEAM (B) onto RIGHT SIDE FRAME (D). Hand tighten (2) more LARGE BOLTS (F) through (2) more LARGE WASHERS (G) and TOP CROSS BEAM (B) onto LEFT SIDE FRAME (E).

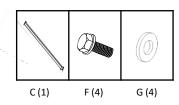
Repeat these steps to attach the other TOP CROSS BEAM (B) to the other side of SIDE FRAMES (D+E).

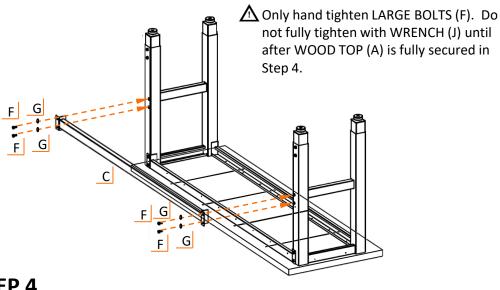


### **ASSEMBLY INSTRUCTIONS**

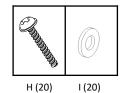
#### STEP 3

Take BOTTOM CROSS BEAM (C) and align it to SIDE FRAMES (D+E). Hand tighten LARGE BOLTS (F) through LARGE WASHERS (G) and BOTTOM CROSS BEAM (C) onto SIDE FRAMES (D+E).



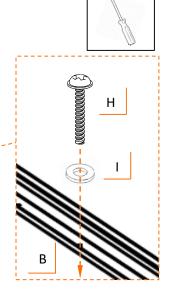


STEP 4

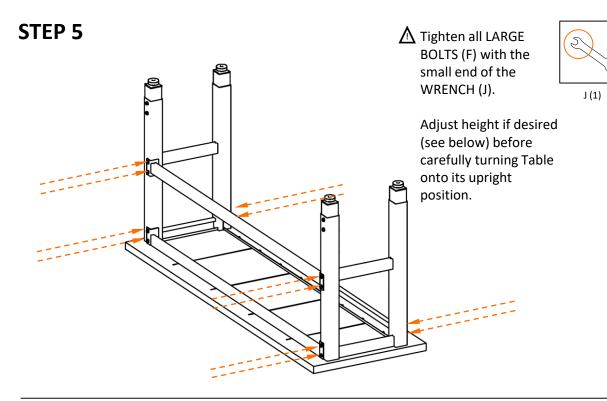


Insert (20) SMALL SCREWS (H) and SMALL WASHERS (I) and partially tighten by hand to secure the frame to the WOOD TOP (A).

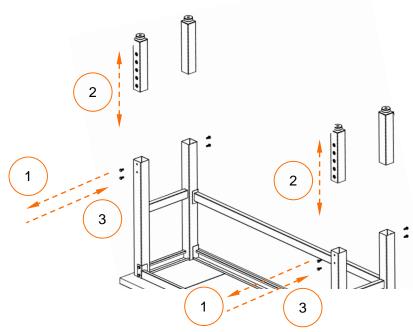
Once all (20) SMALL SCREWS (H) have been inserted, fully tighten all SCREWS (H).



### **ASSEMBLY INSTRUCTIONS**









J (1)

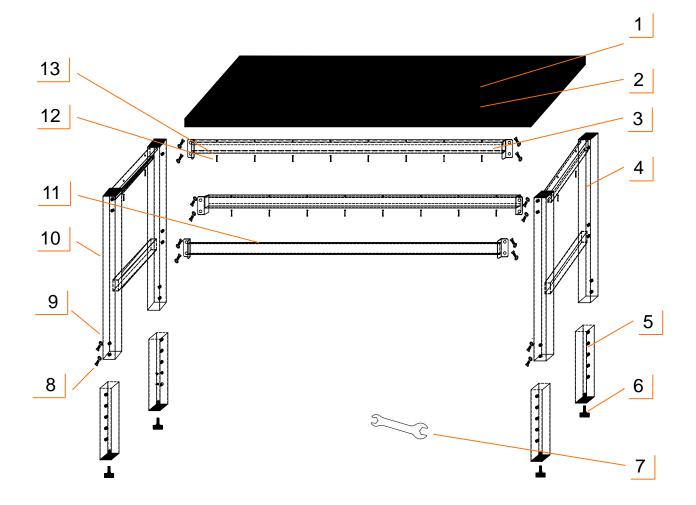
#### **ADJUST HEIGHT**

- With the Table upside down, remove LARGE BOLTS (F) and LARGE WASHERS (G) from Table legs.
- 2. Adjust to desired height. Make sure that this height adjustment allows for (2) LARGE BOLTS (F) to be inserted into each Table leg. Height adjusts from 34" to 40" in 2" increments".
- Insert and tighten (2) LARGE BOLTS (F) and LARGE WASHERS (G).
  - 4. Adjust Feet Levelers to ensure that Table is level.

## **SERVICE PARTS LIST – TLS-7202 / TLS-7203**

### TRINITY Customer Service provides the following replacement parts:

	Part Number	Description		Part Number	Description
1)	LNA-06-002-7219	Wood Top-72"x19"	8)	ZBK-01-001-0820	Large Bolt
2)	LNA-06-002-7224	Wood Top-72"x24"	9)	ZBK-01-007-0816	Large Washer
3)	PBK-13-002-6750	Top Cross Beam	10)	PBK-14-003-1729	Right Side Frame
4)	PBK-14-002-1729	Left Side Frame	11)	PBK-13-001-6750	Bottom Cross Beam
5)	PBR-04-011-1250	Leg	12)	ZSV-01-004-0415	Small Screw
6)	XWH-98-001-4264	Feet Leveler	13)	ZSV-01-007-0412	Small Washer
7)	XXX-97-002-0001	Wrench			



#### **WARNINGS**

- Read and understand all instructions. Failure to follow all instructions may result in injury and/or damage.
- 2. The warnings, cautions, and instructions discussed in this manual cannot cover all possible conditions or situations that may occur. The user must always be aware of their environment and ensure that they use the product in a safe and responsible manner.
- Do NOT modify the product in any way. Unauthorized modification may impair the function and/or safety of the product, and may affect the life of the product. Any modifications will void warranty.
- 4. Check for damaged parts. Before using this product, carefully check that all parts are in good condition, and that the product will operate properly and perform its intended function. Check for damaged parts and any other conditions that may affect the operation of this product. Replace damaged or worn parts, and never use this product with a damaged part.
- 5. Do NOT overload the product. Below capacity is based on evenly distributed weight.

Total weight capacity	907 kg / 2,000 lb
-----------------------	-------------------

**6. Assemble the product as instructed.** Ensure that <u>ALL</u> screws are used to assemble the product. Do NOT leave any off.

### **CARE AND MAINTENANCE**

- Avoid harsh, abrasive cleaners, and other corrosive chemicals.
- Wood top can be cleaned with damp cloth and wiped dry immediately with dry cloth. If needed, solvent-based wood furniture cleaner can be used.
- Clean up any spills immediately to prevent stains from forming on the wood top.

### **PRODUCT REGISTRATION**

Thank you for purchasing a TRINITY 72" Wood Top Work Table. In order to register your product and receive streamlined customer service, please fill out the following Product Registration Form and (1) fax the form to 310.347.4134 (2) complete the Product Registration Form online at <a href="www.trinityii.com">www.trinityii.com</a> or (3) scan and email the form to <a href="customerservice@trinityii.com">customerservice@trinityii.com</a>. Include a copy of your original receipt with your submission.

First Name:	Last Name:				
Address:					
City:	State: Zip Code:				
Email Address:	Phone:				
Product Model #: TLS-7202 / TLS-7203	3 Purchase Date: / /				
Location of Purchase:					
Please rate the importance of each feature (1=least important; 10=most important)  Quality Price Size/Capacity Appearance Other					
How did you hear about our product?  Magazine Ad Catalog Salesperson Word of Mouth  Internet Store Display Other					
Marital Status:  Household Income:  Education:  Primary Residence:  Comments/Suggestions:  Single  Below \$50  High School  Own	☐ Married 0,000 ☐ \$50,000-\$150,000 ☐ \$150,000+ ool ☐ College ☐ Graduate School ☐ Rent				



### **1 YEAR LIMITED WARRANTY**

# TRINITY 72" Wood Top Work Table Model # TLS-7202 / TLS-7203

Trinity International Industries ("Trinity") warrants to the original consumer purchaser ("Purchaser") of the TRINITY 72" Wood Top Work Table ("Product") that each Product shall be free from defects in workmanship and materials for a period of 1 year from the date of original purchase. Trinity's obligation under this warranty shall be limited to repair or replacement of, or adequate compensation for the Product which shall not be greater than the amount of the purchase price of the Product, at the option of Trinity, during the warranty period. All replaced parts and Products become the property of Trinity and must be returned to Trinity.

This warranty excludes normal wear and tear of the Product and its parts or components, and damage arising from any of the following: negligent use or misuse of the Product, use contrary to this User's Manual, or alteration by any one other than Trinity. The warranty period of 1 year shall not be extended or renewed by the repair or replacement of, or compensation for, the Product. Any warranty implied by applicable law is limited in duration to one year from the date of purchase and is subject to the same conditions and limitations as is provided for our express warranty.

Except as set forth herein, and to the extent of applicable there are no warranties on this Product either express or implied, and Trinity disclaims all warranties including, but not limited to, any implied warranties of merchantability, infringement or fitness for a particular purpose. No warranty or guarantee given by any person, firm, or corporation with respect to this product shall be binding on Trinity.

If your Product is defective or otherwise requires service or parts, please call TRINITY Customer Service toll-free at (800) 985-5506, between 5:00 a.m. and 5:00 p.m., PST. Please tell us which model you purchased, the date of the purchase, and the problem with your Product. A copy of your original purchase receipt must accompany your service request.

#### LIMITATION OF REMEDIES AND LIABILITY

Trinity (and its employees, officers, members, managers, affiliates and assigns) shall not be liable for any incidental, consequential, special, indirect, remote, special or punitive damages for breach of any warranty, express or implied, including, but not limited to, lost profits, lost savings, loss of anticipated benefits and attorneys' fees, which arise out of the purchase, use or inability to use the Product, whether arising out of contract, negligence, strict tort, product liability, or any other legal theory on which a claim is based. As noted above, to the extent damages are allowed by our express warranty or by applicable law, those damages may not exceed the purchase price paid for the Product. Without limiting the foregoing Purchaser assumes all risk and liability for loss, damage or injury to Purchaser and Purchaser's property and to others and their property arising out of the use, misuse, or inability to use this Product. This limited warranty shall not extend to anyone other than the original purchaser of this product, is nontransferable and states your exclusive remedy.

Some states do not allow the exclusion or limitation of incidental, consequential, special, or punitive damages, so the above limitation or exclusion may not apply to you. The above warranty gives you specific legal rights, and you may have other rights which vary from state to state.

# QUESTIONS? NEED PARTS? WE ARE HERE TO HELP!

Please feel free to contact us. There are no questions too small, or any problems too big. We're committed to providing our customers with the highest level of service.

### **TRINITY Customer Service**

TEL: 800.985.5506

FAX: 310.347.4134

EMAIL: customerservice@trinityii.com

Monday through Friday 5:00 AM - 5:00 PM (PST)

www.trinityii.com